adapt® 600 made to measure





your local Ergochair distributor is...

Ergochair Ltd t: 01454 329210 f: 01454 329266 e: sales@ergochair.co.uk w: www.ergochair.co.uk



... made to measure

adapt[®] 600

The adapt® 600 range provides a complete made-to-measure solution as the most adaptable range within the adapt[®] family.

With four backrest and three seat templates to start from, further enhance your chair by selecting what you need from our adaptations™ options.

As you would expect from adapt®, the inflatable lumbar air-cell, memory foam seat, seat depth adjuster and free-float mechanism are all included as standard.

innovative easiSpec® seating

Our Adapt® ranges are now even simpler to specify, using the easiSpec® system.

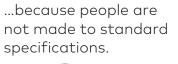
By taking a few simple measurements our Range Selector will help you choose which Adapt® range is best for your needs.



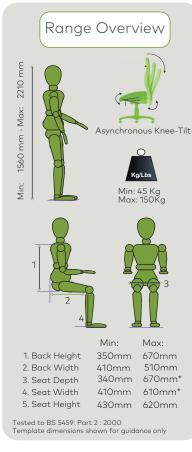
The corresponding easiSpec® guide will then take you through the adaptations™ steps, such as arm and neck supports and air-cell options, to arrive at your ideal chair prescription.

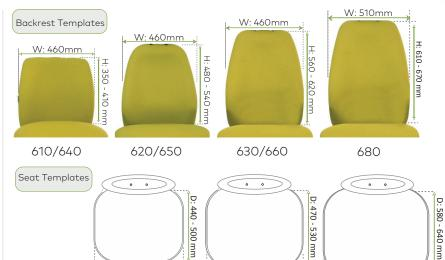


t: 01454 329210 f: 01454 329266 e: sales@ergochair.co.uk w: www.ergochair.co.uk









470 - 530 mm - 500 mm W: 480mm W: 510mm W: 600mm 610/620/630 640/650/660 680

The adapt® 600 range offers unlimited **adaptations™** in both the dimensions of the chair and the customisation of it.

Sculpting and air-cells can be placed in the exact locations you need them, using the easiSpec® system.

* XL and XXL seat options are available in this range to achieve areater width and depth, up to the maximum dimensions shown in the Range Overview.